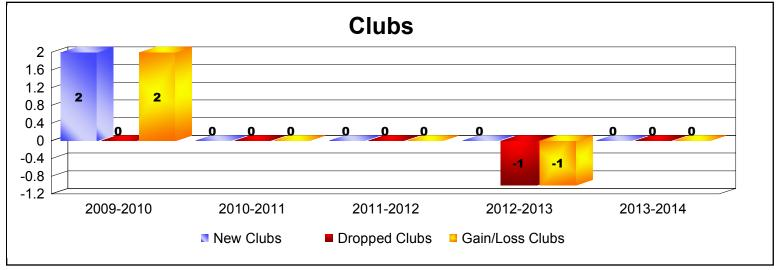
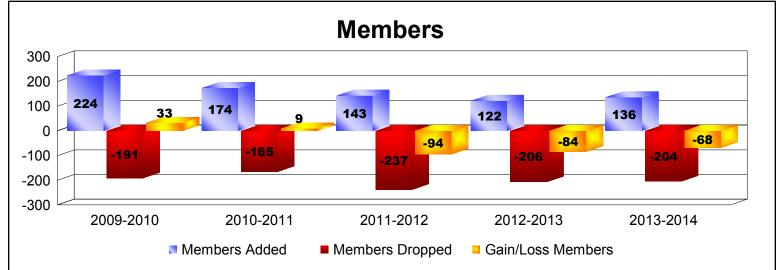
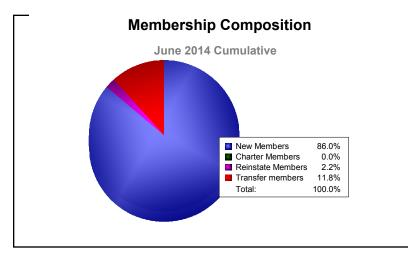
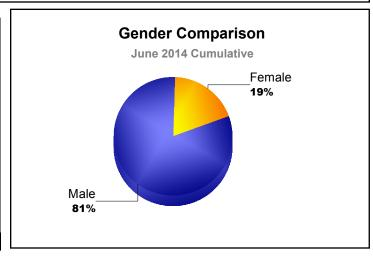
District 108IA3 As of June 2014 Cumulative

Year	New Clubs	Dropped Clubs	Gain/ Loss Clubs	New Members	Charter Members	Reinstate Members	Transfer Members	Total Member Added	Total Members Dropped	Gain/ Loss Members
2009-2010	2	0	2	162	49	5	8	224	-191	33
2010-2011	0	0	0	159	1	9	5	174	-165	9
2011-2012	0	0	0	119	0	7	17	143	-237	-94
2012-2013	0	-1	-1	106	0	8	8	122	-206	-84
2013-2014	0	0	0	117	0	3	16	136	-204	-68
Average	0	0	0	133	10	6	11	160	-201	-41









MBR0065 Page 1 of 1 9/2/2014 12:29:38PM